ZANEEN_®

MINI ONE POST

E9B008-

base number Color L9 Temperature Finishes-06-08

1. To build a product code in our configurator select the specify button on the base model # product page

2. To build a manual product code on this datasheet choose from the options listed below in blue font and add the suffix to the base model #

GENERAL

Series: Min	ni One
Brand: Pla	tek
Division: E	xterior
Mounting '	Type: Post
Mounting I	Location: Above Ground
Subcatego	ory: Bollard
PHYSICAL	
Shape: Red	ctangle
Length (m	m): 100
Length (in)): 3 ¹⁵ / ₁₆
Width (mm	n): 100
Width (in):	3 ¹⁵ / ₁₆
Height (mr	m): 500
Height (in)	: 19 1/16
Light Distr	ibution: Direct
Diffuser: T	ransparent Flat Tempered Glass
Fixture Fin	ish: GRY / ANT
Fixture Ma	terial: Aluminum Die Cast
Upon Requ	uest: Finishes - Black, White, Bronze, Corten
ELECTRIC	AL
Lamp Type	e: LED
Input Watt	tage (W): 9.5
Total Outp	out Wattage (W): 9
Dimming:	Non-Dimmable
Driver Incl	uded: Yes
Driver Loca	ation: Integrated
Driver Typ	e: Constant Current - 120Vac
Driver Clas	ss: Class 2
Input Volta	age (V): 120 - 277
Constant C	Current (MA): 700
enclosure	uest: (Not included - see components [IP65 or higher to be supplied by others]): Remote: 0-10Vdc dimming / Phase Non-dimming 120/277Vac
<u>0,</u>	

LED

Color Temperature (°K): 2700 / 3000 / 4000
Max. Delivered Lumen (lm): 110 / 115
Nominal Lumen (lm): 1040 / 1080
CRI: >80 CRI
Lamp Life (hrs): 60000
OPTICAL

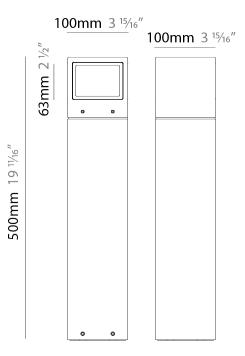
Optic°: 1 Opening

RATINGS AND CERTIFICATIONS

Certified By: Certified for North American Standards			
IP rating: IP65			
IK Rating: IK07			
Bug Rating: B0 U0 G0			

PROJECT			
TYPE			
SPECIFIER			
QUANTITY			
DATE			





Zaneen Group Inc. © 2024, T 1800-388-3382, F 416-247-9319, www.zaneen.com

Available for International specifications by adding 'INT' at the end of the existing Model #. For assistance on 'custom' specifications, contact zteam@zaneen.com.

In a constant effort to supply the best product, we reserve the right to change specifications or materials without notice. The most recent specification sheets are found at zaneen.com

F

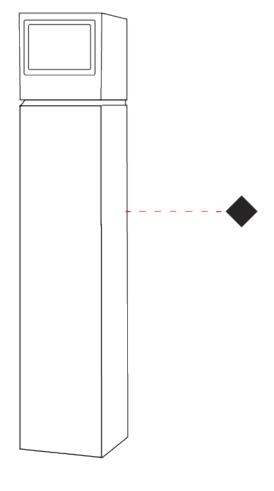
Page 1/8



MINI ONE POST

E9B008-

PROJECT			
ТҮРЕ			
SPECIFIER			
QUANTITY			
DATE			



Zaneen Group Inc. © 2024, T 1800-388-3382, F 416-247-9319, www.zaneen.com

Available for International specifications by adding 'INT' at the end of the existing Model #. For assistance on 'custom' specifications, contact zteam@zaneen.com.

Ε

ZANEEN_®

MINI ONE POST

E9B009-

L9 base number Color Temperature Finishes-06-08

1. To build a product code in our configurator select the specify button on the base model # product page

2. To build a manual product code on this datasheet choose from the options listed below in blue font and add the suffix to the base model #

GENERAL

CENERALE	
Series: Mini One	
Brand: Platek	
Division: Exterior	
Mounting Type: Post	
Mounting Location: Above Ground	
Subcategory: Bollard	
PHYSICAL	
Shape: Rectangle	
Length (mm): 100	
Length (in): 3 ¹⁵ / ₁₆	
Width (mm): 100	
Width (in): $3^{15}/_{16}$	
Height (mm): 500	
Height (in): 19 ¹¹ / ₁₆	
Light Distribution: Direct	
Diffuser: Transparent Flat Tempered Glass	
Fixture Finish: GRY / ANT	
Fixture Material: Aluminum Die Cast	
Upon Request: Finishes - Black, White, Bronze, Corten	
ELECTRICAL	
Lamp Type: LED	
Input Wattage (W): 9.5	
Total Output Wattage (W): 8	
Dimming: Non-Dimmable	
Driver Included: Yes	
Driver Location: Integrated	
Driver Type: Constant Current - 120Vac	
Driver Class: Class 2	
Input Voltage (V): 120 - 277	
Constant Current (MA): 700	
Upon Request: (Not included - see components [IP65 or higher enclosure to be supplied by others]): Remote: 0-10Vdc dimming / Ph dimming / Non-dimming 120/277Vac	ase

LED

Color Temperature (°K): 2700 / 3000 / 4000
Max. Delivered Lumen (lm): 230 / 240
Nominal Lumen (lm): 1040 / 1080
CRI: >80 CRI
Lamp Life (hrs): 60000
OPTICAL

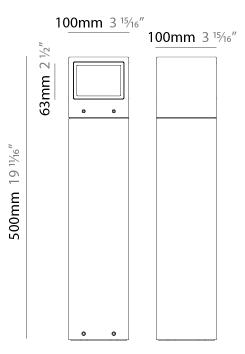
Optic°: 2 Openings

RATINGS AND CERTIFICATIONS

Certified By: Certified for North American Standards
IP rating: IP65
IK Rating: IK07
Bug Rating: B0 U0 G0

PROJECT			
TYPE			
SPECIFIER			
QUANTITY			
DATE			





Zaneen Group Inc. © 2024, T 1800-388-3382, F 416-247-9319, www.zaneen.com

Available for International specifications by adding 'INT' at the end of the existing Model #. For assistance on 'custom' specifications, contact zteam@zaneen.com.

F

In a constant effort to supply the best product, we reserve the right to change specifications or materials without notice. The most recent specification sheets are found at zaneen.com

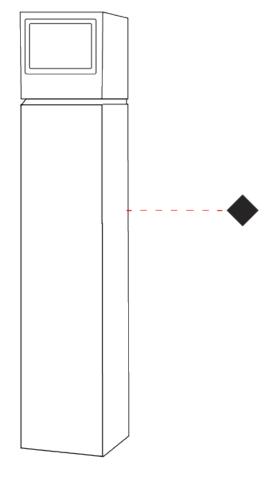
Page 3/8



MINI ONE POST

E9B009-

PROJECT			
ТҮРЕ			
SPECIFIER			
QUANTITY			
DATE			



Zaneen Group Inc. © 2024, T 1800-388-3382, F 416-247-9319, www.zaneen.com

Available for International specifications by adding 'INT' at the end of the existing Model #. For assistance on 'custom' specifications, contact zteam@zaneen.com.

Ε

ZANEEN_®

MINI ONE POST

E9B010-

base number	Color	L9
	Temperature	Finishes-06-08

_

1. To build a product code in our configurator select the specify button on the base model # product page

2. To build a manual product code on this datasheet choose from the options listed below in blue font and add the suffix to the base model #

GENERAL

Brand: Platek Division: Exterior Mounting Type: Post Mounting Location: Above Ground Subcategory: Bollard PHYSICAL Shape: Rectangle Length (nm): 100 Length (in): 3 ¹⁵ / ₁₆ Width (mm): 100 Width (mm): 100 Width (in): 3 ¹⁵ / ₁₆ Height (mm): 500 Height (in): 19 ¹¹ / ₁₆ Light Distribution: Direct Diffuser: Transparent Flat Tempered Glass Fixture Finish: GRY / ANT Fixture Material: Aluminum Die Cast Upon Request: Finishes - Black, White, Bronze, Corten ELECTRICAL Lamp Type: LED Input Wattage (W): 9.5 Total Output Wattage (W): 8 Dimming: Non-Dimmable Driver Included: Yes Driver Class: Class 2 Input Voltage (V): 120 - 277 Constant Current (MA): 700 Upon Request: (Not included - see components [IP65 or higher enclosure to be supplied by others]): Remote: 0-10Vdc dimming / Phase dimming / Non-dimming 120/277Vac	Series: Mini One	
Mounting Type: Post Mounting Location: Above Ground Subcategory: Bollard PHYSICAL Shape: Rectangle Length (mm): 100 Length (in): 3 15 / ₁₆ Width (mm): 100 Width (in): 3 15 / ₁₆ Height (mm): 500 Height (in): 19 11 / ₁₆ Light Distribution: Direct Diffuser: Transparent Flat Tempered Glass Fixture Finish: GRY / ANT Fixture Material: Aluminum Die Cast Upon Request: Finishes - Black, White, Bronze, Corten ELECTRICAL Lamp Type: LED Input Wattage (W): 9.5 Total Output Wattage (W): 8 Dimming: Non-Dimmable Driver Included: Yes Driver Location: Integrated Driver Type: Constant Current - 120Vac Driver Type: Constant Current - 120Vac Driver Class: Class 2 Input Voltage (V): 120 - 277 Constant Current (MA): 700 Upon Request: (Not included - see components [IP65 or higher enclosure to be supplied by others]): Remote: 0-10Vdc dimming / Phase	Brand: Platek	
Mounting Location: Above Ground Subcategory: Bollard PHYSICAL Shape: Rectangle Length (mm): 100 Length (in): 3 ¹⁵ / ₁₆ Width (mm): 100 Width (in): 3 ¹⁵ / ₁₆ Height (mm): 500 Height (in): 19 ¹¹ / ₁₆ Light Distribution: Direct Diffuser: Transparent Flat Tempered Glass Fixture Finish: GRY / ANT Fixture Material: Aluminum Die Cast Upon Request: Finishes - Black, White, Bronze, Corten ELECTRICAL Lamp Type: LED Input Wattage (W): 9.5 Total Output Wattage (W): 8 Dimming: Non-Dimmable Driver Included: Yes Driver Location: Integrated Driver Type: Constant Current - 120Vac Driver Class: Class 2 Input Voltage (V): 120 - 277 Constant Current (MA): 700 Upon Request: (Not included - see components [IP65 or higher enclosure to be supplied by others]): Remote: 0-10Vdc dimming / Phase	Division: Exterior	
Subcategory: Bollard PHYSICAL Shape: Rectangle Length (mm): 100 Length (in): 3 ¹⁵ / ₁₆ Width (mm): 100 Width (in): 3 ¹⁵ / ₁₆ Height (mm): 500 Height (in): 19 ¹¹ / ₁₆ Light Distribution: Direct Diffuser: Transparent Flat Tempered Glass Fixture Finish: GRY / ANT Fixture Material: Aluminum Die Cast Upon Request: Finishes - Black, White, Bronze, Corten ELECTRICAL Lamp Type: LED Input Wattage (W): 9.5 Total Output Wattage (W): 8 Dimming: Non-Dimmable Driver Included: Yes Driver Class: Class 2 Input Voltage (V): 120 - 277 Constant Current (MA): 700 Upon Request: (Not included - see components [IP65 or higher enclosure to be supplied by others]): Remote: 0-10Vdc dimming / Phase	Mounting Type: Post	
PHYSICAL Shape: Rectangle Length (im): 100 Length (in): 3 ¹⁵ / ₁₆ Width (mm): 100 Width (im): 3 ¹⁵ / ₁₆ Height (mm): 500 Height (in): 19 ¹¹ / ₁₆ Light Distribution: Direct Diffuser: Transparent Flat Tempered Glass Fixture Finish: GRY / ANT Fixture Material: Aluminum Die Cast Upon Request: Finishes - Black, White, Bronze, Corten ELECTRICAL Lamp Type: LED Input Wattage (W): 9.5 Total Output Wattage (W): 8 Diriver Included: Yes Driver Location: Integrated Driver Type: Constant Current - 120Vac Driver Class: Class 2 Input Voltage (V): 120 - 277 Constant Current (MA): 700 Upon Request: (Not included - see components [IP65 or higher enclosure to be supplied by others]): Remote: 0-10Vdc dimming / Phase	Mounting Location: Above Ground	
Shape: Rectangle Length (mm): 100 Length (in): 3 ¹⁵ / ₁₆ Width (mm): 3 ¹⁵ / ₁₆ Height (mm): 500 Height (in): 19 ¹¹ / ₁₆ Light Distribution: Direct Diffuser: Transparent Flat Tempered Glass Fixture Finish: GRY / ANT Fixture Material: Aluminum Die Cast Upon Request: Finishes - Black, White, Bronze, Corten ELECTRICAL Lamp Type: LED Input Wattage (W): 9.5 Total Output Wattage (W): 8 Dimming: Non-Dimmable Driver Included: Yes Driver Location: Integrated Driver Class: Class 2 Input Voltage (V): 120 - 277 Constant Current (MA): 700 Upon Request: (Not included - see components [IP65 or higher enclosure to be supplied by others]): Remote: 0-10Vdc dimming / Phase	Subcategory: Bollard	
Length (mm): 100 Length (in): 3 ¹⁵ / ₁₆ Width (mm): 100 Width (in): 3 ¹⁵ / ₁₆ Height (mn): 500 Height (in): 19 ¹¹ / ₁₆ Light Distribution: Direct Diffuser: Transparent Flat Tempered Glass Fixture Finish: GRY / ANT Fixture Material: Aluminum Die Cast Upon Request: Finishes - Black, White, Bronze, Corten ELECTRICAL Lamp Type: LED Input Wattage (W): 9.5 Total Output Wattage (W): 8 Dimming: Non-Dimmable Driver Included: Yes Driver Location: Integrated Driver Type: Constant Current - 120Vac Driver Class: Class 2 Input Voltage (V): 120 - 277 Constant Current (MA): 700 Upon Request: (Not included - see components [IP65 or higher enclosure to be supplied by others]): Remote: 0-10Vdc dimming / Phase	PHYSICAL	
Length (in): 3 ¹⁵ / ₁₆ Width (mm): 100 Width (in): 3 ¹⁵ / ₁₆ Height (mn): 500 Height (in): 19 ¹¹ / ₁₆ Light Distribution: Direct Diffuser: Transparent Flat Tempered Glass Fixture Finish: GRY / ANT Fixture Material: Aluminum Die Cast Upon Request: Finishes - Black, White, Bronze, Corten ELECTRICAL Lamp Type: LED Input Wattage (W): 9.5 Total Output Wattage (W): 8 Dimming: Non-Dimmable Driver Included: Yes Driver Location: Integrated Driver Type: Constant Current - 120Vac Driver Class: Class 2 Input Voltage (V): 120 - 277 Constant Current (MA): 700 Upon Request: (Not included - see components [IP65 or higher enclosure to be supplied by others]): Remote: 0-10Vdc dimming / Phase	Shape: Rectangle	
Or to the text of the second point of	Length (mm): 100	
Width (in): 3 15 / ₁₆ Height (mm): 500Height (in): 19 11 / ₁₆ Light Distribution: DirectDiffuser: Transparent Flat Tempered GlassFixture Finish: GRY / ANTFixture Material: Aluminum Die CastUpon Request: Finishes - Black, White, Bronze, Corten ELECTRICAL Lamp Type: LEDInput Wattage (W): 9.5Total Output Wattage (W): 8Diriver Included: YesDriver Location: IntegratedDriver Type: Constant Current - 120VacDriver Class: Class 2Input Voltage (V): 120 - 277Constant Current (MA): 700Upon Request: (Not included - see components [IP65 or higherenclosure to be supplied by others]): Remote: 0-10Vdc dimming / Phase	Length (in): 3 ¹⁵ / ₁₆	
Height (imm): 500 Height (im): 19 ¹¹ / ₁₆ Light Distribution: Direct Diffuser: Transparent Flat Tempered Glass Fixture Finish: GRY / ANT Fixture Material: Aluminum Die Cast Upon Request: Finishes - Black, White, Bronze, Corten ELECTRICAL Lamp Type: LED Input Wattage (W): 9.5 Total Output Wattage (W): 8 Dimming: Non-Dimmable Driver Included: Yes Driver Location: Integrated Driver Type: Constant Current - 120Vac Driver Class: Class 2 Input Voltage (V): 120 - 277 Constant Current (MA): 700 Upon Request: (Not included - see components [IP65 or higher enclosure to be supplied by others]): Remote: 0-10Vdc dimming / Phase	Width (mm): 100	
Height (in): 19 ¹¹ / ₁₆ Light Distribution: Direct Diffuser: Transparent Flat Tempered Glass Fixture Finish: GRY / ANT Fixture Material: Aluminum Die Cast Upon Request: Finishes - Black, White, Bronze, Corten ELECTRICAL Lamp Type: LED Input Wattage (W): 9.5 Total Output Wattage (W): 8 Dimming: Non-Dimmable Driver Included: Yes Driver Location: Integrated Driver Type: Constant Current - 120Vac Driver Class: Class 2 Input Voltage (V): 120 - 277 Constant Current (MA): 700 Upon Request: (Not included - see components [IP65 or higher enclosure to be supplied by others]): Remote: 0-10Vdc dimming / Phase	Width (in): 3 ¹⁵ / ₁₆	
Light Distribution: Direct Diffuser: Transparent Flat Tempered Glass Fixture Finish: GRY / ANT Fixture Material: Aluminum Die Cast Upon Request: Finishes - Black, White, Bronze, Corten ELECTRICAL Lamp Type: LED Input Wattage (W): 9.5 Total Output Wattage (W): 8 Dimming: Non-Dimmable Driver Included: Yes Driver Location: Integrated Driver Type: Constant Current - 120Vac Driver Class: Class 2 Input Voltage (V): 120 - 277 Constant Current (MA): 700 Upon Request: (Not included - see components [IP65 or higher enclosure to be supplied by others]): Remote: 0-10Vdc dimming / Phase	Height (mm): 500	
Diffuser: Transparent Flat Tempered Glass Fixture Finish: GRY / ANT Fixture Material: Aluminum Die Cast Upon Request: Finishes - Black, White, Bronze, Corten ELECTRICAL Lamp Type: LED Input Wattage (W): 9.5 Total Output Wattage (W): 8 Dimming: Non-Dimmable Driver Included: Yes Driver Location: Integrated Driver Type: Constant Current - 120Vac Driver Class: Class 2 Input Voltage (V): 120 - 277 Constant Current (MA): 700 Upon Request: (Not included - see components [IP65 or higher enclosure to be supplied by others]): Remote: 0-10Vdc dimming / Phase	Height (in): 19 ¹¹ / ₁₆	
Fixture Finish: GRY / ANT Fixture Material: Aluminum Die Cast Upon Request: Finishes - Black, White, Bronze, Corten ELECTRICAL Lamp Type: LED Input Wattage (W): 9.5 Total Output Wattage (W): 8 Dimming: Non-Dimmable Driver Included: Yes Driver Location: Integrated Driver Type: Constant Current - 120Vac Driver Class: Class 2 Input Voltage (V): 120 - 277 Constant Current (MA): 700 Upon Request: (Not included - see components [IP65 or higher enclosure to be supplied by others]): Remote: 0-10Vdc dimming / Phase	Light Distribution: Direct	
Fixture Material: Aluminum Die Cast Upon Request: Finishes - Black, White, Bronze, Corten ELECTRICAL Lamp Type: LED Input Wattage (W): 9.5 Total Output Wattage (W): 8 Dimming: Non-Dimmable Driver Included: Yes Driver Location: Integrated Driver Type: Constant Current - 120Vac Driver Class: Class 2 Input Voltage (V): 120 - 277 Constant Current (MA): 700 Upon Request: (Not included - see components [IP65 or higher enclosure to be supplied by others]): Remote: 0-10Vdc dimming / Phase	Diffuser: Transparent Flat Tempered Gl	ass
Upon Request: Finishes - Black, White, Bronze, Corten ELECTRICAL Lamp Type: LED Input Wattage (W): 9.5 Total Output Wattage (W): 8 Dimming: Non-Dimmable Driver Included: Yes Driver Location: Integrated Driver Type: Constant Current - 120Vac Driver Class: Class 2 Input Voltage (V): 120 - 277 Constant Current (MA): 700 Upon Request: (Not included - see components [IP65 or higher enclosure to be supplied by others]): Remote: 0-10Vdc dimming / Phase	Fixture Finish: GRY / ANT	
ELECTRICAL Lamp Type: LED Input Wattage (W): 9.5 Total Output Wattage (W): 8 Dimming: Non-Dimmable Driver Included: Yes Driver Location: Integrated Driver Type: Constant Current - 120Vac Driver Class: Class 2 Input Voltage (V): 120 - 277 Constant Current (MA): 700 Upon Request: (Not included - see components [IP65 or higher enclosure to be supplied by others]): Remote: 0-10Vdc dimming / Phase	Fixture Material: Aluminum Die Cast	
Lamp Type: LED Input Wattage (W): 9.5 Total Output Wattage (W): 8 Dimming: Non-Dimmable Driver Included: Yes Driver Location: Integrated Driver Type: Constant Current - 120Vac Driver Class: Class 2 Input Voltage (V): 120 - 277 Constant Current (MA): 700 Upon Request: (Not included - see components [IP65 or higher enclosure to be supplied by others]): Remote: 0-10Vdc dimming / Phase	Upon Request: Finishes - Black, White,	Bronze, Corten
Input Wattage (W): 9.5 Total Output Wattage (W): 8 Dimming: Non-Dimmable Driver Included: Yes Driver Location: Integrated Driver Type: Constant Current - 120Vac Driver Class: Class 2 Input Voltage (V): 120 - 277 Constant Current (MA): 700 Upon Request: (Not included - see components [IP65 or higher enclosure to be supplied by others]): Remote: 0-10Vdc dimming / Phase	ELECTRICAL	
Total Output Wattage (W): 8 Dimming: Non-Dimmable Driver Included: Yes Driver Location: Integrated Driver Type: Constant Current - 120Vac Driver Class: Class 2 Input Voltage (V): 120 - 277 Constant Current (MA): 700 Upon Request: (Not included - see components [IP65 or higher enclosure to be supplied by others]): Remote: 0-10Vdc dimming / Phase	Lamp Type: LED	
Dimming: Non-Dimmable Driver Included: Yes Driver Location: Integrated Driver Type: Constant Current - 120Vac Driver Class: Class 2 Input Voltage (V): 120 - 277 Constant Current (MA): 700 Upon Request: (Not included - see components [IP65 or higher enclosure to be supplied by others]): Remote: 0-10Vdc dimming / Phase	Input Wattage (W): 9.5	
Driver Included: Yes Driver Location: Integrated Driver Type: Constant Current - 120Vac Driver Class: Class 2 Input Voltage (V): 120 - 277 Constant Current (MA): 700 Upon Request: (Not included - see components [IP65 or higher enclosure to be supplied by others]): Remote: 0-10Vdc dimming / Phase	Total Output Wattage (W): 8	
Driver Location: Integrated Driver Type: Constant Current - 120Vac Driver Class: Class 2 Input Voltage (V): 120 - 277 Constant Current (MA): 700 Upon Request: (Not included - see components [IP65 or higher enclosure to be supplied by others]): Remote: 0-10Vdc dimming / Phase	Dimming: Non-Dimmable	
Driver Type: Constant Current - 120Vac Driver Class: Class 2 Input Voltage (V): 120 - 277 Constant Current (MA): 700 Upon Request: (Not included - see components [IP65 or higher enclosure to be supplied by others]): Remote: 0-10Vdc dimming / Phase	Driver Included: Yes	
Driver Class: Class 2 Input Voltage (V): 120 - 277 Constant Current (MA): 700 Upon Request: (Not included - see components [IP65 or higher enclosure to be supplied by others]): Remote: 0-10Vdc dimming / Phase	Driver Location: Integrated	
Input Voltage (V): 120 - 277 Constant Current (MA): 700 Upon Request: (Not included - see components [IP65 or higher enclosure to be supplied by others]): Remote: 0-10Vdc dimming / Phase	Driver Type: Constant Current - 120Vac	
Constant Current (MA): 700 Upon Request: (Not included - see components [IP65 or higher enclosure to be supplied by others]): Remote: 0-10Vdc dimming / Phase	Driver Class: Class 2	
Upon Request: (Not included - see components [IP65 or higher enclosure to be supplied by others]): Remote: 0-10Vdc dimming / Phase	Input Voltage (V): 120 - 277	
enclosure to be supplied by others]): Remote: 0-10Vdc dimming / Phase	Constant Current (MA): 700	
	enclosure to be supplied by others]): Re	

LED

Color Temperature (°K): 2700 / 3000 / 4000
Max. Delivered Lumen (lm): 490 / 510
Nominal Lumen (lm): 1040 / 1080
CRI: >80 CRI
Lamp Life (hrs): 60000
OPTICAL
Optic°: 4 Openings

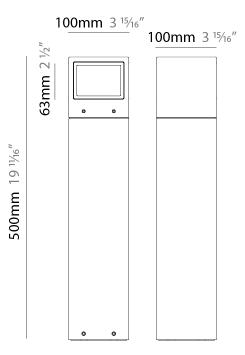
DATINGS AND CEDTIFICATIONS

KA	IING	32 A	NDO	-EKI	IFIC	ATT.	UNS	

Certified By: Certified for North American Standards	
IP rating: IP65	
IK Rating: IK07	
Bug Rating: B0 U0 G0	

DATE			
QUANTITY			
SPECIFIER			
TYPE			
PROJECT			





Zaneen Group Inc. © 2024, T 1800-388-3382, F 416-247-9319, www.zaneen.com

Available for International specifications by adding 'INT' at the end of the existing Model #. For assistance on 'custom' specifications, contact zteam@zaneen.com.

In a constant effort to supply the best product, we reserve the right to change specifications or materials without notice. The most recent specification sheets are found at zaneen.com

F



MINI ONE POST

E9B010-

PROJECT			
TYPE			
SPECIFIER			
QUANTITY			
DATE			



Zaneen Group Inc. © 2024, T 1800-388-3382, F 416-247-9319, www.zaneen.com

Available for International specifications by adding 'INT' at the end of the existing Model #. For assistance on 'custom' specifications, contact zteam@zaneen.com.

Ε



MINI ONE

DATE				
QUANTITY				
SPECIFIER				
TYPE				
PROJECT				

Fixture Finish

Gray - GRY

Anthracite - ANT

Digital: Not all screens are calibrated the same, and therefore, colors will appear differently between screens. Physical: When texture is involved, there will be variations in color, character and tone within a product series and between product families.

Available for International specifications by adding 'INT' at the end of the existing Model #. For assistance on 'custom' specifications, contact zteam@zaneen.com. In a constant effort to supply the best product, we reserve the right to change specifications or materials without notice. The most recent specification sheets are found at zaneen.com



MINI ONE

PROJECT

FROJEC

TYPE

SPECIFIER

QUANTITY DATE

LEGEND

<u> </u>	floor-mounted	Å	pivotable	\circledast	special LED (upon request) RGB, RGBW, tunable, gold+, meat+, art+, fashion+
$\overline{}$	wall and ceiling: recessed and surface mounted	C	rotating	0	warm dim / natural dimming LED
\uparrow	ceiling-mounted and wall-mounted	K	illuminate tilted	Ø	rechargeable battery powered
\rightarrow	wall-mounted	T	color of suspension cable	1400	fixture with natural vivid LED (upon request)
Y	omni-directional light distribution	+	length of suspension cable	CRI	color rendering index
À	direct light distribution	Δ	reflector degree selection	°К)	color temperature
	direct/indirect light distribution	s s	super spot	LM	lumen (luminous flux)
Y	indirect light distribution	¥	lens	₩.	efficacy (lumens per watt)
	asymmetric light distribution	\mathfrak{B}	lens pack	UGR	Unified Glare Rating (UGR) range from 5-40
	aura light distribution	0	shine ring	318	marine grade (AISI 316 stainless steel)
R	round wall or ceiling cut-out	\odot	integrated shine ring with diffuser	۲	walk on
5	square wall or ceiling cut-out	Ċ	free individual colors 01-29	۲	drive on
د کے	the supplied jig specifies the cutout dimensions	ľ.	individual colors: 00 (free of charge), 01-25 (extra charge)	B SC	Dark Sky Compliance
(++) M	minimum distance (meters) lamp - object	۲	luminaire part to be colored (F1)	Ġ	Americans with Disabilities Act (less than 4" off the wall located between 27"-84" from floor)
£	recessed depth		luminaire part to be colored (F2)		lamp protected against explosion
↓	ceiling thickness in mm		luminaire part to be colored (F3)		blown glass using traditional methods by master glass blower
	ceiling thickness selection		luminaire part to be colored (F4)	(ه)	acoustic material
	dimmable DP (phase), DV (0-10V), DD (dali), DS (step-dim)		luminaire part to be colored (F5)		protection class l, protection insulation
с waco	included or excluded LED driver/transformer/ control gear		color of 3-circuit adaptor		protection class II, protection insulation
У	separately switchable	\odot	indirect diffuser		ETL Certified to UL and CSA Standards
シリ	sensor	D	direct diffuser	c (U) us	UL Certified to UL and CSA Standards
(.)»	remote control	\odot	ball-proof (upon request)	<u>ج</u>	CSA Certified to UL and CSA Standards
2	available upon request	0	accessory	Z	Certified for North American Standards

IP RATING

IP20	protected against ingress of solid bodies greater than 12.5mm (finger)
IP33	protected against ingress of solid bodies greater than 2.5mm protected against sprays of water up to 60 degrees from the vertical (rain)
IP40	protected against ingress of solid bodies greater than 1mm (wire) no protection against the ingress of moisture
IP43	protected against ingress of solid bodies greater than 1mm (wire) protected against sprays of water up to 60 degrees from the vertical (rain)
IP44	protected against ingress of solid bodies greater than 1mm (wire) protected against water splashed from all directions
IP54	protected against limited ingress of dust (wet rooms/covered outdoor areas) protected against water splashed from all directions
1965	protected against ingress of dust protected against jets of water
IP66	protected against ingress of dust protected against powerful jets of water or heavy seas
IP67	protected against ingress of dust protected against immersion of water between 15cm - 1m for 30 minutes
IP68	protected against ingress of dust protected against immersion of water under pressure for long periods

IK RATING

КО1	protected against 0.14 joules impact (equivalent to 0.25kg mass dropped from 56mm above the surface)
IK02	protected against 0.2 joules impact (equivalent to 0.25kg mass dropped from 80mm above the surface)
КОЗ	protected against 0.35 joules impact (equivalent to 0.25kg mass dropped from 140mm above the surface)
IK04	protected against 0.5 joules impact (equivalent to 0.25kg mass dropped from 200mm above the surface)
КО5	protected against 0.7 joules impact (equivalent to 0.25kg mass dropped from 280mm above the surface)
КОб	protected against 1 joules impact (equivalent to 0.25kg mass dropped from 400mm above the surface)
IK07	protected against 2 joules impact (equivalent to 0.5kg mass dropped from 400mm above the surface)
КОВ	protected against 5 joules impact (equivalent to 1.7kg mass dropped from 300mm above the surface)
1609	protected against 10 joules impact (equivalent to 5.0kg mass dropped from 200mm above the surface)
IK10	protected against 20 joules impact (equivalent to 5.0kg mass dropped from 400mm above the surface)

Available for International specifications by adding 'INT' at the end of the existing Model #. For assistance on 'custom' specifications, contact zteam@zaneen.com.